Ordering information

series

-10 -472



- ①Model Name ②Rated Current
- (3) Line to ground capacitor code: See table 1.1.

table1.1 Line to ground capacitor code

Code	Leakage Current (Input 125/250V 60Hz)	Line to ground capacitor (nominal value)	
000	5 μA/ 10 μA max	Not Provided	
101	12.5 μA/ 25 μA max	100pF	
221	25 μA/ 50 μA max	220pF	
331	37.5 μA/ 75 μA max	330pF	
471	50 μA/100 μA max	470pF	
681	75.5 μA/150 μA max	680pF	
102	0.13mA/0.25mA max	1000pF	
222	0.25mA/0.5 mA max	2200pF	
332	0.38mA/0.75mA max	3300pF	
472	0.5 mA/1.0 mA max	4700pF	

- When the line to ground capacitor code is different, the attenuation characteristic is different.
- 4 Options
- D:DIN rail installation type
- * The dimensions change when the option is set. Refer to External view.

Features of ESP series

Small, High-voltage pulses common mode EMI/EMC Filters (1-Stage filter)

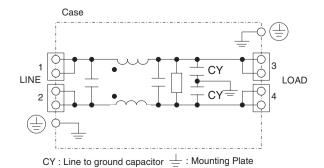
- · Small EMI/EMC Filters that change input-output terminal and protection earth terminal of EA series into screwless terminal type
- · Single Phase 250VAC

· Torque management is unnecessary with screwless

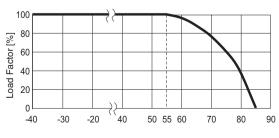
Specifications

No.	Items	ESP-03-472	ESP-06-472	ESP-10-472	ESP-16-472	
1	Rated Voltage[V]	AC 1 φ 250 / DC250				
2	Rated Current[A]	3	6	10	16	
3	Test Voltage (Terminal-Mounting Plate)	2,500 VAC (Cutoff Current = 20mA), 1minute at room temperature and humidity				
4	Isolation Resistance (Terminal-Mounting Plate)	500 VDC 500M Ω min at room temperature and humidity				
5	Leakage current 125/250V 60Hz	0.5mA/1.0mA max				
6	DC registance	180m Ω max	110mΩ max	40m $Ω$ max	$20 m\Omega$ max	
7	Safety agency approval temperatures	-25 to +85℃ (Refer to Derating Curve)				
8	Operating temperature -40 to +85℃ (Refer to Derating Curve)					
9	Operating humidity	20 to 95%RH (Non condensing)				
10	Storage temperature/humidity	-40 to +85℃/20 to 95%RH (Non condensing)				
11	Vibration	10 to 55Hz, 19.6m/s² (2G), 3min. Period, 1hour each X, Y and Z axis				
12	Impact	196.1m/s² (20G), 11ms Once each X, Y and Z axis				
13	Safety agency approvals	UL1283, CSA C22.2 No.8 (C-UL), DIN EN60939 VDE0565 Teil3-1, ENEC (At only AC input)				
14	Case size (without projection) /Weight	39 X 30 X 85 mm [1.54 X 1.18 X 3.35 inches] (W X H X D) /170g max (Option : -D refer to external view)				

Circuit Diagram



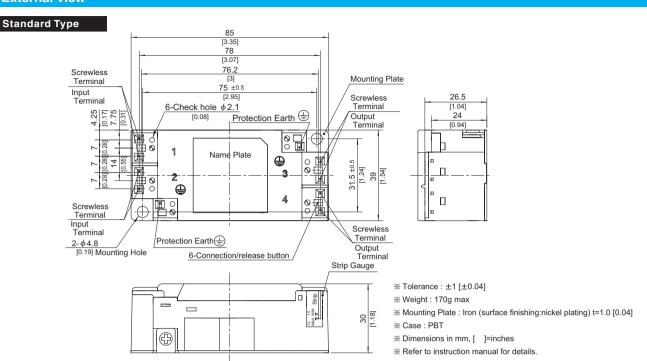
Derating Curve



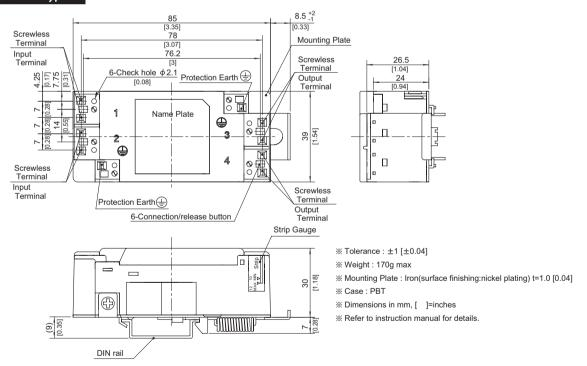
Ambient Temperature $[^{\circ}C]$



External view



DIN rail installation Type



■Note when installing the EMI/EMC Filter on a DIN rail.

When the EMI/EMC Filter is grounded through the DIN rail, the proper noise attenuation may not be achieved.

Be sure to connect the protection earth (PE) of the EMI/EMC Filter body to the earth.

It can connect the ground to either one only.

